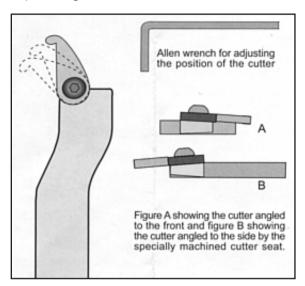
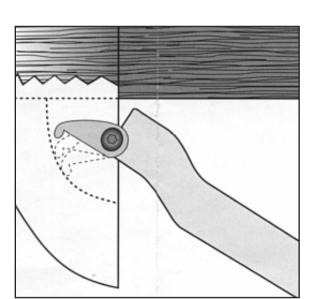
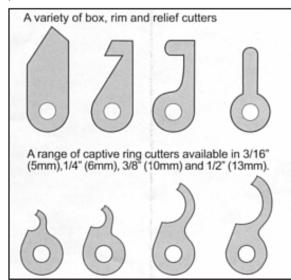
The Mushroom Tool from *Robert Sorby* has some unique and innovative features. The cutter has a specially designed shape to allow easy access to difficult places like underneath of the cap of a mushroom. Many other specially designed cutters are available for this tool including a range of captive ring cutters. See below for details of additional cutters.



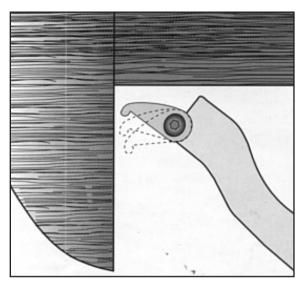
The Mushroom Tool is fitted with the Mushroom cutter and comes with an Allen key for cutter adjustment.



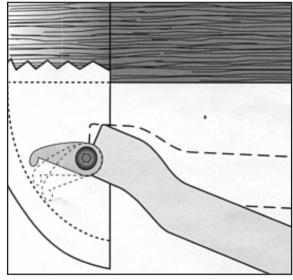
Continue undercutting using a sweeping action to produce a smooth underside.




There are many additional cutters available including a range of captive ring cutters.



Adjust the cutter to the desired position to allow access to start the undercut of the mushroom cap. Use a smooth sweeping action to remove the waste.



The underside of the cap can be finished using a light touch to give a smooth surface requiring very little sanding.



Sharpen across both the top and bottom face of the cutter using a honing stone or diamond file.